
Economic Commission for Latin America and the Caribbean ECLAC SUBREGIONAL HEADQUARTERS

FOR THE CARIBBEAN



# **Evaluation report of the workshop on TradeCAN, MAGIC PLUS and WITS**









### Economic Commission for Latin America and the Caribbean Subregional Headquarters for the Caribbean

Workshop on TradeCAN, MAGIC Plus, and WITS 14-16 November 2017 Kingstown, Saint Vincent and the Grenadines LIMITED LC/CAR/2017/21 22 December 2017 ORIGINAL: ENGLISH

## EVALUATION REPORT OF THE WORKSHOP ON TRADECAN, MAGIC PLUS AND WITS

This report has been reproduced without formal editing.

#### **CONTENTS**

A.	INTRODUCTION	1
В.	ATTENDANCE	1
	1. Place and date of the workshop	1
	2. Attendance	1
C.	SUMMARY OF EVALUATION	1
	1. Identification	
	2. Substantive content and usefulness of workshop	4
	3. Organization of event	2
	4. Other works by ECLAC	4
D.	CONCLUSIONS	<i>6</i>
Anı	nex I: LIST OF PARTICIPANTS	7
		,
Anı	nex II: EVALUATION QUESTIONNAIRE	. 10

#### A. INTRODUCTION

- 1. The Economic Commission for Latin America and the Caribbean (ECLAC) has provided comprehensive training in the compilation and analysis of data using TradeCAN, MAGIC Plus and World Integrated Trade Solution (WITS) to member States for a number of years. Through these training workshops, ECLAC aims to enhance the trade analysis skills of our member States to produce the essential inputs needed to drive the formulation, negotiation, and implementation of better trade policy across the region.
- 2. MAGIC Plus and TradeCAN are analytical tools developed by the United Nations-ECLAC with the purpose of measuring the ex post competitiveness of exports. WITS, on the other hand, was developed by the World Bank with the purpose of accessing and retrieving trade and tariff data compiled by a number of international organizations.
- 3. For the 2017 workshop, ECLAC, in collaboration with the Organization of Eastern Caribbean States (OECS) Secretariat, jointly coordinated the three-day capacity-building workshop on trade data compilation and analysis, specifically targeting OECS public officials. Our partnership with the OECS Secretariat on this initiative was important given our shared objective of building trade-related capacity and promoting economic growth and development among our member States.
- 4. Over the course of the workshop, participants were exposed to the new features of TradeCAN, MAGIC Plus and WITS; the competitiveness profile of Caribbean countries; and a comprehensive overview of ECLAC's analytical tools based on partial equilibrium analysis and simulation techniques. The primary objective of the workshop was to increase awareness and discussion among Caribbean analysts of the analytical tools employed by ECLAC.

#### **B. ATTENDANCE**

#### 1. Place and date of the workshop

5. The training workshop on the "TradeCAN, MAGIC Plus and WITS" was held from 14 to 16 November 2017, in Kingstown, Saint Vincent and the Grenadines.

#### 2. Attendance

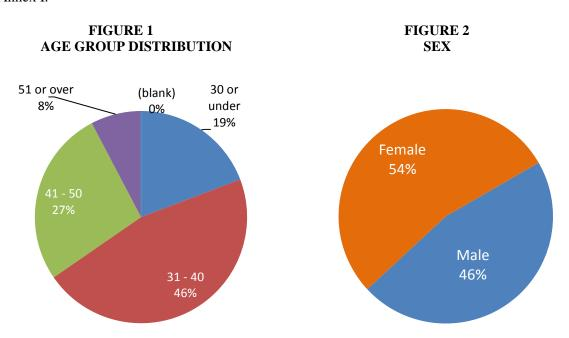
- 6. Workshop participants originated from Antigua and Barbuda, Grenada, Montserrat, Saint Kitts and Nevis, Saint Lucia and Saint Vincent and the Grenadines. The training targeted 32 professionals primarily from Ministries of Trade, National Statistical Offices, and Customs and Excise offices.
- 7. The workshop was facilitated by Jennifer Alvarado and Indira Romero of the ECLAC subregional headquarters in Mexico.

#### C. SUMMARY OF EVALUATION

8. An evaluation questionnaire was administered to participants on the final day of the workshop. The purpose of the evaluation was to elicit feedback on the substantive content and usefulness of the workshop, organization of the event and other works by ECLAC. This section of the report presents a summary of the evaluation responses provided by the workshop participants. Reference to the term "respondent" throughout this document represents workshop participants that completed and submitted the questionnaire.

#### 1. Identification

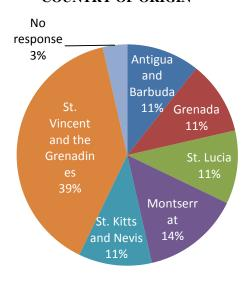
9. Of the thirty-two persons participating in the workshop, twenty-eight (88 per cent) completed and submitted the evaluation questionnaire. Fifteen (54 per cent) of the 28 respondents were female (Figure 1). Ninety-two per cent of respondents were 50 years and under with ages distributed as follows: five (19 per cent) were 30 years or under, 12 (46 per cent) were 31 - 40 years, seven (27 per cent) were 41 - 50 years and two (eight per cent) were 51 years or over (see Figure 2). The full list of participants is included in Annex I.

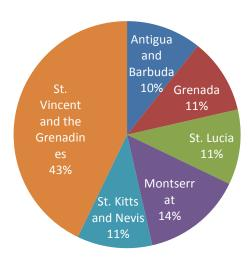


9. As the host country, Saint Vincent and the Grenadines had the highest participation rate among the OECS member States with 39 per cent of respondents reporting that they originated from this country and 43 per cent indicating they were currently employed there. For the remaining participating OECS countries, there were 14 per cent originating and employed in Saint Kitts and Nevis, 11 per cent for Grenada, Saint Kitts and Nevis and Saint Lucia and 10 per cent for Antigua and Barbuda (Figures 3 and 4).

FIGURE 3 COUNTRY OF ORIGIN

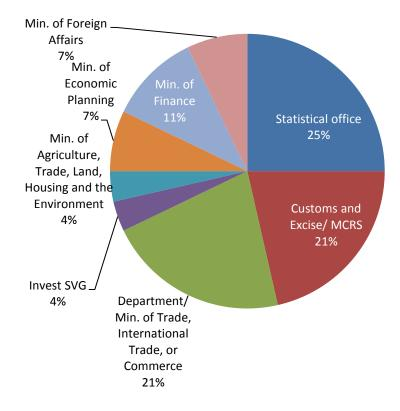
FIGURE 4
COUNTRY OF CURRENT EMPLOYMENT





10.Most respondents indicated that the type of organization they represented as either a national ministry (71 per cent) or some other type of national institution (25 per cent). The top three institutions represented at the workshop included Statistical offices (25 per cent); Customs and Excise (21 per cent); and the Department/Ministries of Trade, International Trade, or Commerce (21 per cent). Figure 5 provides a breakdown of the remaining institutions represented.

FIGURE 5
INSTITUTIONS REPRESENTED AT WORKSHOP



11. Respondents at participating institutions reported a diverse number of titles/positions ranging from junior level professionals to senior level management. Altogether, their roles comprised of Trade professionals (21 per cent), Statisticians (18 per cent), Economists (11 per cent), Customs professionals (11 per cent), Systems Administrators (seven per cent) and four per cent for each of the following roles: Administrative Cadet, Database Administrator, Director of Commerce and Industry, Investment Promotion Officer, and Senior Statistical Officer.

#### 2. Substantive content and usefulness of workshop

12.Overall, 93 per cent of respondents rated the workshop as either good or excellent. A small subset of respondents (seven per cent) rated the overall workshop as fair (three per cent) or very poor (four per cent). All respondents, including those reporting an overall rating of fair and very poor for the workshop (Figure 7), considered the substantive content of the workshop to be either good (71 per cent) or excellent (29 per cent) - Figure 6. However, only 61 per cent of respondents agreed that the workshop lived up to their initial expectations. In particular, although five (18 per cent) respondents considered the workshop to be good, they were uncertain as to whether it met their expectations (Figure 8). Alternatively, the individual reporting the overall workshop as "Very poor" indicated that the workshop lived up to his/her initial expectations; an indication that their response to the overall workshop may possibly have been entered in error.

FIGURE 6 SUBSTANTIVE CONTENT RATING



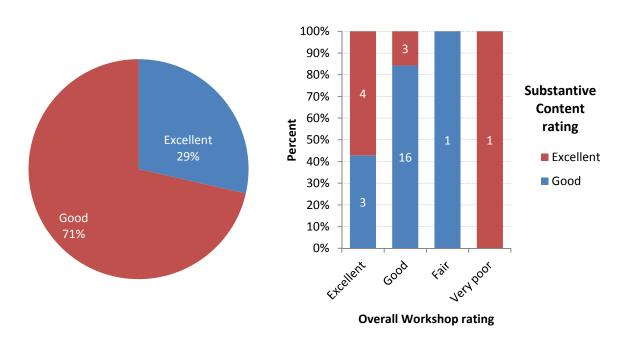
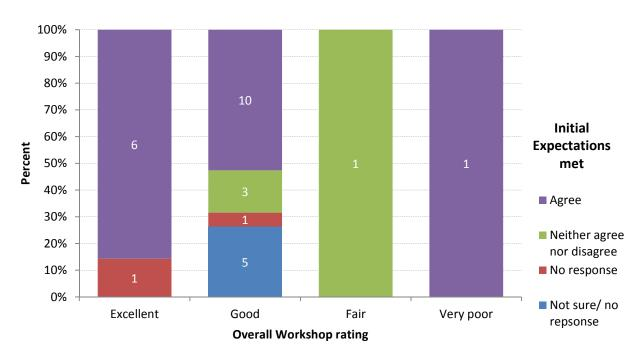
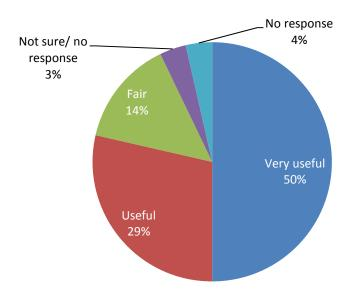


FIGURE 8
INITIAL EXPECTATIONS MET RELATIVE TO OVERALL WORKSHOP RATING



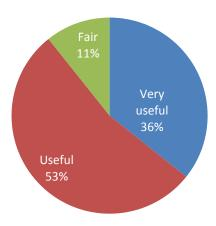
13. Seventy-nine per cent of respondents reported that the subjects presented and discussed were either useful (29 per cent) or very useful (50 per cent) to their institution (Figure 9). In general, there was consensus among respondents that the duration of the workshop needed to be increased in order to achieve the stated objectives of the workshop. Respondents felt that a deeper exploration of the capabilities of each software was needed, coupled with more hands on exercises to enhance their understanding of the material. More specific suggestions included a presentation of how TradeCAN can be used for furnishing more detailed, comparative trade related data requests; completion of a county profile including the analysis and interpretation of data; and the need for the workshop facilitators to have the programme execution manuals/ guidelines handy throughout the workshop. Finally, there was one suggestion that the workshop could have benefited from presenters with a greater fluency in English.

FIGURE 9
USEFULNESS OF SUBJECT TO WORK OF YOUR INSTITUTION



14. All respondents reported that the analysis and indicators presented at the workshop were at least fairly useful to their work with 89 per cent finding it either useful or very useful and 11 per cent finding it fairly useful (Figure 10). The participants indicating that it was only fairly useful held positions of Supervisor of Customs and Acting Trade Officer I.

FIGURE 10 USEFULNESS OF ANALYSIS AND INDICATORS PRESENTED TO YOUR WORK

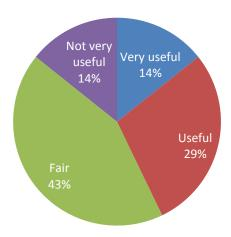


14.A number of respondents noted their intention to incorporate all aspects of the training in the work of their institutions and felt that each software tool would be useful for informing policy making decisions (e.g. concessions) and contributing to research papers and reports. Others specified that they planned on utilizing the following in their institution's work: Competitiveness and comparative analyses; using WITS

for reconciliation purposes with the rest of the world; and exploring most traded commodities/rivals, trade volume, and contribution to national export.

15. Regarding the use of the workshop for engaging in conversation and exchanging experiences, 86 per cent expressed that the workshop was at least fairly useful for this purpose (Figure 11). However, 14 per cent did not find the workshop very useful for engaging in conversation and exchanging experiences. These individuals held positions as Supervisor of Customs, Acting Trade Officer I, Trade and Infrastructure Officer and Investment Promotional Officer.

FIGURE 11
USEFULNESS OF WORKSHOP FOR ENGAGING IN CONVERSATION
AND EXCHANGING EXPERIENCES



15. Table 1 outlines the learning experiences from the workshop that would be beneficial to each participating member or associate member State along with the most significant outcome of the workshop.

TABLE 1 SIGNIFICANT OUTCOMES OF THE WORKSHOP AND LEARNING EXPERIENCES IMPORTANT TO COUNTRY NEEDS

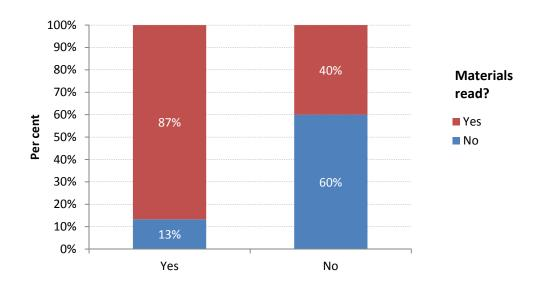
Country	Learning Experiences from workshop important for country's needs	Most significant outcome of the workshop
Antigua and Barbuda	Knowing that such trade data and analysis tools exist is very important. Beyond that, learning how to analyze data and extract data to be used in the determining how to access new markets would be beneficial to Antigua and Barbuda	Learning to access and interpret trade data. Exposure to statistical tools to aid in better trade policy analysis and formulation
Grenada	Assessing various products and their markets and identifying viable markets for our manufacturers would be an asset. It was also important to develop the ability to compare trade between the OECS and the rest of the world. Finally, it was important to learn how to collect and clean data at all levels to ensure accurate reporting.	analysis tools on decision making. Exposure to
Montserrat	The exposure to tools for analyzing pertinent trade data is extremely important to Montserrat, in addition to, learning to use the analysis tools used by the national statistical department. The intention would be to not only use knowledge gained to extract trade data but also, share it with other local offices.	Understanding new trade database and analysis tools, exchanging ideas and networking with experts in trade analysis
Saint Kitts and Nevis	Simply improving accessing to international data would be a benefit to Saint Kitts and Nevis. However, beyond that, the instruction would definitely assist with identifying missed opportunities, rising stars, declining stars and retreats through competitiveness analyses addressed during the workshop. Certainly, the	Learning to use trade software tools and conducting analyses using these tools

	training made the need for smaller countries to diversify in international trade more evident.	
Saint Lucia	· · · · · · · · · · · · · · · · · · ·	Application of models for competitiveness analyses. The hands-on training was useful in generating query results.
Saint Vincent and the Grenadines	<del>-</del>	using software tools such as TradeCAN, WITS, and MAGIC Plus to gauge country performance relative to

#### 3. Organization of event

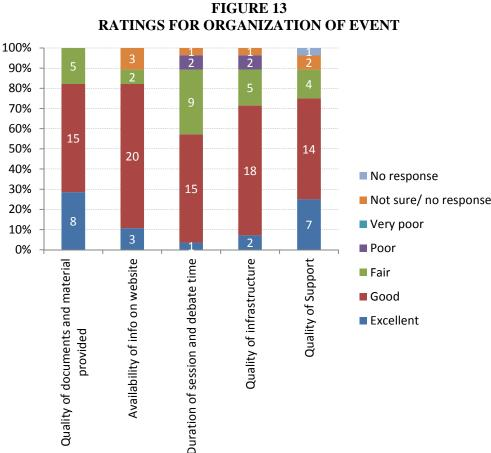
16. Fifteen (53 per cent) of participants had access to the materials for the workshop prior to seeing the presentations at this event. Of the 15 participants with access to the material for the workshop, 87 per cent read the materials (Figure 12).

FIGURE 12
DID PARTICIPANT HAVE ACCESS TO MATERIALS PRIOR TO WORKSHOP
AND WERE MATERIALS READ?



Access to materials prior to workshop

16. In general, respondents appeared to be mostly satisfied with the organization of the event but desired more time for the workshop and reviewing of exercises (Figure 13). Participants expressed satisfaction with the quality of documents and materials provided and the availability of information on the website such that 82 per cent of respondents rated each category as excellent or good. The quality of the support from the office to facilitate logistics for participation in the workshop was also mostly satisfactory with 75 per cent of respondents considering this service to be good or excellent. Although, 70 per cent of respondents felt that the quality of the infrastructure was good or excellent, there were two (seven per cent) individuals that considered it to be poor. The duration of the sessions and time for debate received the lowest rating with only 57 per cent of participants considering it to be good (54 per cent) or excellent (four per cent) and seven per cent considering it to be poor.



■ Not sure/ no response

18. The quality of the internet access was low which in turn stymied the use of the software tools. A few respondents expressed grievances with the quality of the snacks, the quality of the seating arrangements during the lunch period and the short breaks and lunch period given the density of the materials to be reviewed. Others highlighted the need to improve the process for disbursement of DSA with consideration given to possibly disbursing on the last day of the workshop. One person even expressed disappointment that there were no options for touring the host country. Finally, the Comptroller of Customs noted that in the future data officers will be nominated for future workshops on this topic since such tools are not utilized by the Customs department in Montserrat.

A number of respondents indicated that the workshop was well organized, materials were

very interesting and logistics were handled efficiently. A special thank you was extended to Lindy-Ann Edwards-Alleyne for her organization and providing all relevant information to participants. Respondents, however, outlined a number of areas for improvement. Most notably, they reiterated the need to extend the duration of the workshop to allow for greater time to digest the information and to complete exercises. There were also requests for the solutions to exercises to be provided to workshop participants, earlier distribution of materials, and more interactive approach to presenting

17.

the information.

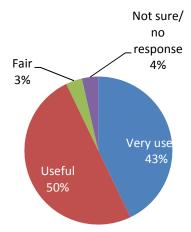
19.A number of areas were identified as follow up activities respondents desired ECLAC to undertake to support participant countries and/or institutions. These included topics on competitiveness, in-country train the trainer workshops, advanced use of the software, more interactive sessions and opportunities to share experiences, data integrity, and data analysis.

Specifically for Montserrat, there was a request for assistance from ECLAC with registering for WITS to gain a better understanding of the material covered.

#### 4. Other works by ECLAC

20. There was strong agreement among respondents regarding the usefulness of the analysis and indicators provided by ECLAC for formulating and implementing of trade policy in their country. Ninety-three per cent of respondents reported that using ECLAC's analysis and indicators for this purpose was either useful (50 per cent) or very useful (43 per cent).

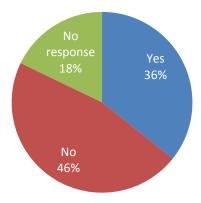
FIGURE 14
USEFULNESS OF ANALYSIS AND INDICATORS FOR FORMULATION AND IMPLEMENTATION OF TRADE POLICY IN YOUR COUNTRY



- 21.Other technical cooperation activities outlined included topics on Economic/Quantitative methods training; online training courses, more workshops, and video presentations; tariff and trade analysis; and country specific and OECS level training using the trade analysis tools.
- 22.A total of 10 respondents (36 per cent) including at least one participant from each country reported being aware of at least one ECLAC publication (Figure 15). Six (60 per cent) of these ten respondents indicated that they have read the Economic Survey of the Caribbean and found it at least useful. More specifically, four (40 per cent) found it useful while two (20 per cent) respondents found it very useful. The readership for the Preliminary Overview of the Caribbean was slightly smaller with four (40 per cent) having read the publication, of which three (30 per cent) respondents found it very useful and one (10 per cent) respondent found it useful. Although six (60 per cent) respondents indicated that they found other ECLAC documents to be either useful (14 per cent) or fairly useful (seven per cent), they did not specify the corresponding title of any of these documents.
- 23. Although at least one participant from Grenada and Saint Lucia was familiar with ECLAC publications, no one indicated they were reading them. Alternatively, at least one participant from

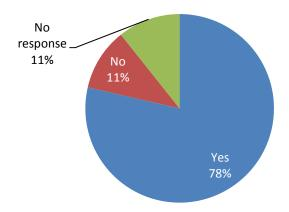
the remaining member States indicated that they were familiar with and read at least one of ECLAC's publications or documents.

FIGURE 15
FAMILARITY WITH ECLAC PUBLICATIONS



24. Seventy-eight per cent of respondents have expressed interest in receiving more information about activities or publications by ECLAC in the area covered by the workshop (Figure 16). The email addresses of these respondents can be identified in Annex I (highlighted in blue).

FIGURE 16
INTERESTED IN RECEIVING INFORMATION ON ACTIVITIES OR PUBLICATINOS
BY ECLAC IN THE AREA COVERED BY THE WORKSHOP



#### D. CONCLUSIONS

25.Overall, the TradeCAN, MAGIC Plus, and WITS workshop facilitated by collaboration between ECLAC and the OECS Secretariat was a benefit to participants of the OECS member and associate member States. Participants were exposed to useful ECLAC analytical tools for acquiring and analyzing trade data that has the potential to positively impact trade related decision making and the formulation of public policy. More importantly, participants generally viewed the analysis and indicators presented as an asset to the work of their institutions and expressed an intention to implement and share their newly acquired knowledge. Institutions that now have the potential to benefit from these skills include statistical offices, departments/ministries of Trade and Commerce, Customs and Excise departments, ministries of Foreign Affairs, among others.

26. Participants were generally satisfied with the organization of the event but highlighted areas for improvement. Most notably, the duration of the workshop posed a major challenge for many participants and consideration should be given to lengthening future workshops, given the vast amount of information to be presented. Many participants also expressed an interest in follow up workshops to deepen their understanding of the material introduced at the workshop.

27. Although exposure to ECLAC publications and documents among participants was low, those that had the opportunity to review ECLAC flagship publications and other documents all found them to be useful. By conducting the workshop, ECLAC now has an opportunity to expand their readership base given that most participants expressed an interest in acquiring future publication related to the topics presented at the workshop. Further efforts should also be placed on increasing readership among participants in Grenada and Saint Lucia.

28. The workshop was very successful in strengthening relations between ECLAC and OECS Secretariat.

#### ANNEX I

#### LIST OF PARTICIPANTS

14-16 November 2017 Kingstown, Saint Vincent and the Grenadines

#### **Antigua and Barbuda**

Joy Marie King, Director of International Trade, Ministry of International Trade, Email: joymarie.king@gmail.com

Sylvia Samuel, Senior Research Officer, Ministry of Trade, Email: sylvmark.samuel@gmail.com

Amiah Casey, Database Administrator, Customs Division, Email: amiah.carr-casey@ab.gov.ag

#### Grenada

Portia Fraser, Trade Officer I, Ministry of Trade, Email: portia.fraser@gmail.com or pfraser@tradegrenada.gd

Jennifer Griffith, Statistician, Central Statistician Office, Email: jgriffithgd@yahoo.com

Karen Forsyth, Supervisor of Customs, Customs & Excise Division, Email: kforsyth@grenadacustoms.com

#### Montserrat

Maria Andrea Silcott, Trade and Quality Infrastructure Officer, Ministry of Trade, Email: silcottm@gov.ms

Simmone Fenton, Statistician, Statistics Department, Email: fentonms@gov.ms

Alphege Browne, Statistician, Statistics Department, Email: browneal@gov.ms

Derrick Lee, Comptroller of Customs, Customs and Revenue Services, Email: leeda@gov.ms

#### Saint Kitts and Nevis

Sherima Powell, Trade Policy Officer, Ministry of International Trade, Email: sherimapowell@gmail.com

Melroy Henry, Statistical Officer, Department of Statistics, Email: melroyhenry@gmail.com

Corey Rodney, Customs Officer IV, Customs Department, Email: customssiu@skncustoms.com

#### **Saint Lucia**

Emmanuel Gerald, Director of Commerce and Industry, Department of Commerce, International Trade, Email: emmanuel.gerald@govt.lc

Uranda Xavier, Statistician, Central Statistical Office, Email: uranda.xavier@govt.lc

Allan Paul, Regional Trade Adviser, OECS, Email: apaul@oecs.org

Adrian Dominique, Systems Administrator, Customs, Email: adominique@gov.lc

#### Saint Vincent and the Grenadines

Andra Layne, Systems Administrator, Customs and Excise, Email: andra.layne@gmail.com

Jeffeth McMaster, Senior Statistical Officer, Statistics Department, Email: jmcmaster@gov.vc

Nioka Peters, Statistical Assistant, Statistics Department, Email: nioka26.np@gmail.com

Sylvonne Jack, Trade Officer II, Ministry of Foreign Affairs, Trade and Commerce, Email: sjack.foreignaffairs@mail.gov.vc

Nakeisha Morris, Trade Officer I, Ministry of Foreign Affairs, Trade and Commerce, Email: Londonnakeisha@gmail.com or office.trade@gov.vc

Nicolette Dalton, Trade Officer I Economist, Ministry of Foreign Affairs, Trade and Commerce

Romel Currency, Trade Officer I Economist, Ministry of Foreign Affairs, Trade and Commerce, Email: rcurrency@gov.vc

Issac Wilson, National Trade Advisor, Ministry of Foreign Affairs, Trade and Commerce,

Leroy James, Senior Customs Officer, Customs and Excise Department,

Cherryann Dennie, Systems Administrator, Customs and Excise Department

Andrew Phillips, Investment Promotions Officer, Invest SVG, Email: AndrewcPhillips@yahoo.com or aphillips@investsvg.com

Anthony Regisford, Executive Director, SVG Chamber of Industry and Commerce, Email: svgchamber@svg-cic.org

Athena Davis, Debt Analyst, Ministry of Finance, Email: athenalewis@gov.vc

Lorielle Robertson, Administrative Cadet, Email: loriellerobertson@gov.vc

Fay - Ann Durham, Economist I, Email: fayanndurham@gov.vc

Additional emails provided for information include: <u>jhannaway@svgcpd.com</u>, shyloh765@gmail.com

## **Economic Commission for Latin America and the Caribbean Subregional headquarters in Mexico**

Jennifer Alvarado, Economic Affairs Assistant, International Trade and Industry Unit, Email: Jennifer.alvarado@cepal.org

Indira Romero, Economic Affairs Assistant, Economic Development Unit, Email: Indira.romero@cepal.org

#### Economic Commission for Latin America and the Caribbean Subregional headquarters for the Caribbean

Sheldon McLean, Coordinator, Economic Development Unit. E-mail: sheldon.mclean@eclac.org

Lindy-Ann Edwards-Alleyne, Programme Management Assistant, Economic Development Unit. E-mail: lindy-ann.edwards-alleyne@eclac.org

## ANNEX II EVALUATION QUESTIONNAIRE





Workshop on the Trade Competitiveness Analysis of Nations (TradeCAN)
The Module to Analyse the Growth of International Commerce (MAGIC Plus)
The World Integrated Trade Solution (WITS)
Economic Development Unit

#### Port of Spain 14-16 November 2017

#### **Evaluation form**

Please answer the following questions (to facilitate processing, please print answers to open-ended questions):

#### Identification Sex Female Male (optional) 30 or under 31 - 40 41 - 50 51 or over Country of origin: \_\_\_\_\_ Country of current employment: Institution(s) you represent: Title / position: Type of organization you represent: National ministry Subregional institution Other national institution (please specify): International organization Independent consultant Local / municipal institution NGO Academic institution / university Civil society (please specify):\_\_\_\_\_ Private sector Other: \_\_\_\_\_

#### Substantive content and usefulness of workshop/seminar

1. How would	you rate the v	workshop overall?	•				
1. Excellent	2. Good	3. Fair	4. Poor	5. Very	poor	6. Not s	sure / no response
2. How would	you rate the si	ubstantive content	t of the works	hop?			
1. Excellent	2. Good	3. Fair	4. Poor	5. Very	poor	6. No	ot sure / no response
3. Did the wor	kshop live up	to your initial exp	ectations?				
1. Agree	2. Neither ag	gree nor disagree		3. Disagree		4. 1	Not sure / no response
4 11 6 1	.1 1.		1. 1.0	.1 1 /			
4. How useful	were the subje	ects presented and	discussed for	r the work of	your ins	stitution?	
1. Very useful	2. Usefu	ıl 3. Fair	4. Not	very useful		useful at	6. Not sure / no response
							response
addressed to b	etter achieve t		or example, is				op in terms of the subjects see addressed or analyzed in
greater depth,	or subjects wh	nen were not so n	iiportaint).				
6. How useful	did you find tl	he analysis and in	dicators prese	ented at the v	vorkshop	for your	work?
1. Very useful	2. Usefu	ıl 3. Fair	4. N use	ot very	5. Not u	seful at	6. Not sure / no response
7. Based on the	e above, wha	t specific aspects	of the training	ng would yo	u consid	ler incorp	orating in the work of your
institution?							

8. How useful d representatives of				conversati	ons and e	xchanging expe	eriences with
1. Very useful	2. Useful	3. Fair	4. Not very useful		lot useful t all	6. Not sure / no	o response
9. What learning	experiences were	e especially in	nportant vis-à-v	is your co	ountry's ne	eds?	
8			<b>T</b>	, , , , , , , , , , , , , , , , , , ,			
10. What do you c	onsider to be the	most significat	nt outcome of the	e worksho	op?		
Organization of t	he event						
11. a. Did you hav	re access to the ma	aterials for the	workshop befor	e seeing t	he presenta	tions at this ever	nt?
-				6	1		
Yes No							
NO							
b. Did you read the	em?						
Yes							
No No							
12. How would y				ou choos	se "poor" o	r "very poor" p	lease explain
your response so				4 D	<i>5</i>	C NI-	/NT -
Quality of documents and		2. Good	3. Fair	4. Poor	5. Very p		ot sure/No oonse
materials						103	Sonse
provided							
Availability of		2. Good	3. Fair	4. Poor	5. Very p		ot sure/No
information on						resp	onse
the website  Duration of the	1. Excellent	2. Good	3. Fair	4. Poor	5. Very p	yoor 6 No	ot sure/No
sessions and		2. G00u	3. Pall	4. FUUI	J. Very		on sure/No oonse
time for debate						100]	
Quality of the	1. Excellent	2. Good	3. Fair	4. Poor	5. Very p	oor 6. No	ot sure/No
infrastructure						resp	oonse

(room,

sound,

catering)						
Quality of	1. Excellent	2. Good	3. Fair	4. Poor	5. Very poor	6. Not sure/No
support from the					• 1	response
organizing						•
Division or office						
to facilitate						
logistics for your						
participation in						
the event						
13. Based on the r	atings selected al	ove, please i	indicate what	worked we	and what could	be improved.
	8	1				<b>r</b>
1.5						2
14. Do you have an	y other comment	s or suggestio	ns on organiza	ational aspe	cts of the worksho	p?
1.7 3371 . 6 11			11	1 1 1	11 FOL 4 C 1	. 1 1
			ed in the wor	kshop shou	ild ECLAC unde	rtake in the future to
support your coun	try or institution	!				
Other works by E	<u>CLAC</u>					
					ed by ECLAC fo	r the formulation and
implementation of	trade policy in yo	ur country and	d in the regior	1?		
4 37 6 1	0 II 6 1	2.5	4 37 .	~ NT		
1. Very useful	2. Useful	3. Fair	4. Not very			ot sure / no response
			useful		all	
17 777	1 1 1		• .1	1.1	.1 1 1	11
		on activities	in the areas	covered by	the workshop w	ould you suggest that
ECLAC undertake	in the future?					
10 10 10 11	ion with the C 11	avvine ECL A	C = 1.1:	20 It - 1	o von £1 /1 '	analysticalt t 1
		owing ECLA	c publication	is! II so, d	o you find their	analytical content and
recommendations u	iserui?					

The Economic Su	rvey of the Ca	ribbean	Read it	Do no	t read it		
1. Very useful	2. Useful	3. Fair	4. Not very useful	4. Not very useful 5. Not useful at all			
The Preliminary	Overview of th	ne Caribbean	Read it	Do no	t read it		
1. Very useful	2. Useful	3. Fair	4. Not very useful	5. Not useful at all	6. No response		
Other documents	produced by 1	ECLAC (please	e specify):				
1. Very useful	2. Useful	3. Fair	4. Not very useful	5. Not useful at all	6. No response		
19. a Would you like to receive more information about activities or publications by ECLAC in the area covered by the workshop?							
Yes No							
b. If yes, please provide your e-mail address:							

Thank you.

